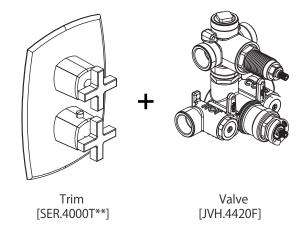


## SER.4420 | Thermostatic Mixer with 2 Output Valve - 3/4"



### **SPECIFICATIONS:**

- Turn bottom handle to control temperature.
- Turn top handle to divert water & control volume.
- Includes Thermostatic valve (JVH.4420F) w/ service stops
- Thermostatic Valve Flow Rate 22 LPM @ 3 BAR
- Extension Available JVH.4101E\*\*

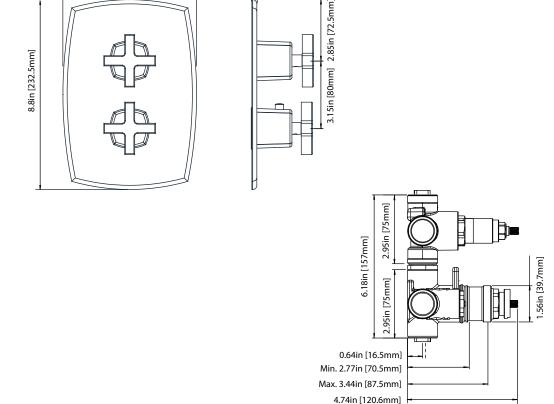


A separate volume control is **not** needed to turn water supply off. Volume control functionality is integrated within this valve.

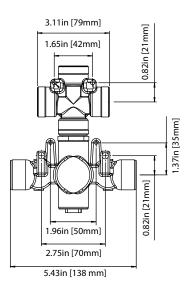
See Spec Sheet For JVH.4420F For Detailed Information On Valve.

## **Technical Diagram**

6.3in [160mm]

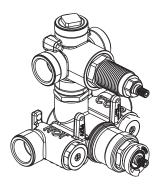


0.24in [6mm]



# Universal Fixtures ™

## JVH.4420F | 3/4" Thermostatic Mixer Valve - 2 Output Page 1 of 2

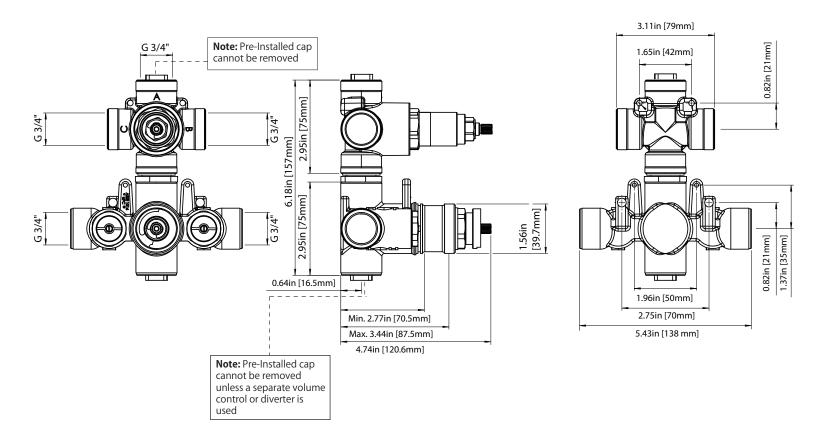


#### **SPECIFICATIONS:**

- Turn bottom knob to control temperature.
- Turn top knob to control water flow.
- Thermostatic Valve Flow Rate 22 LPM @ 3 BAR
- Extension Available JVH.4101E\*\*

A separate volume control is **not** needed to turn water supply off. Volume control functionality is integrated within this valve.

## **Technical Diagram**



## JVH.4420F | 3/4" Thermostatic Mixer Valve - 2 Output Page 2 of 2

### TWO OUPTUT - NO SHARED PORT OPERATION

Diverter Cartridge # - 15109 (Included)

Total 3 Positions as defined below, with **only** 1 port active at one time.


- Position 0 Off No Water Flow
- Position 1 Output B Activated
- Position 2 Output C Activated

### TWO OUPTUT - SHARED PORT OPERATION

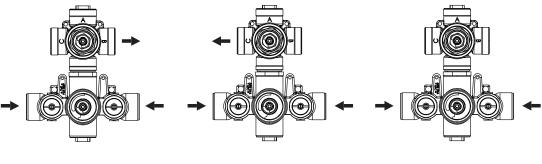
Diverter Cartridge # - 15103 (Not Included)

Total 4 Positions as defined below, with 2 ports active at one time.

- Position 0 Off No Water Flow
- Position 1 Output B Activated
- Position 2 Output B+C Activated
- Position 3 Output C Activated



### **Water Diversion Diagram**



Diverter Position = 1

Diverter Position = 2

Diverter Position = off